

#### **GOVERNMENT OF KARNATAKA**

### **DEPARTMENT OF HEALTH & FAMILY WELFARE**

#### COVID-19

### **MEDIA BULLETIN**

#### DATE: 08.01.2023

The first case of Corona Virus infection, which has caused a pandemic resulting in catastrophic health implications and human miseries throughout the globe, was detected in state on 08.03.2020. It was a case of international traveler returning to Bengaluru Urban.

A robust surveillance system with elaborate contingency plan is in place for limiting the spread of the disease.

In the fight against COVID-19 pandemic an effective intervention in the form of COVID vaccination has been implemented in Karnataka since January 16<sup>th</sup> 2021 as per Government of India operational guidelines.

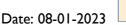
The state is addressing the ongoing challenge of COVID 19 through the 5 pillars of Management i.e., "Test- Track- Treat- Vaccinate and Adherence to COVID Appropriate Behaviour".

1	Today's Discharges	52
2	Total Discharges	4031767
3	Today's Tests Conducted	10705
4	Total Tests Conducted	69807834
5	New Cases Reported Today (07.01.2023, 00:00 to 23:59)	40
6	Total Active Cases	223
7	Today's Deaths Reported	0
8	Total Covid Deaths	40266
9	Total Positive Cases	4072298
10	Positivity Rate for the day (07.01.2023, 00:00 to 23:59)	0.37%
11	Weekly Total Positivity Rate <sup>#</sup>	0.29%
12	Case Fatality Rate (CFR) for the day (07.01.2023, 00:00 to 23:59)	0.00
13	Weekly Case Fatality Rate <sup>#</sup>	0.00

# From 02-01-2023 to 08.01.2023

		CUMULATIVE						
SI. No	Intl Airport	No of Intl flights	No of passengers	Passenger tested	Result Recived	Positive Reports	Positive (Jan - 2023)	Positive since 2020
1	Bengaluru	28	5213	127	164	0	6	3604
2	Managaluru	5	722	17	0	0	0	678

	Particulars	Cumulative
Α	Total Passengers screened at Air ports	2167757
В	Total Passengers tested at Airports	68363









Source: CoWIN Portal district wise report										
	Day 722 (till 3:30 PM)	Cumulative (16.01.2021 to 08.01.2023								
Achievement of HCW 1st dose	0	766601								
Achievement of HCW 2nd dose	0	766893								
Achievement of HCW Precaution Dose	1	534250								
Achievement of FLW 1st dose	2	946336								
Achievement of FLW 2nd dose	1	949229								
Achievement of FLW Precaution Dose	15	599146								
Achievement of 12-14 years 1st dose	3	2324862								
Achievement of 12-14 years 2nd dose	2	2150171								
Achievement of 15-17 years 1st dose	12	2815302								
Achievement of 15-17 years 2nd dose	19	2713730								
Achievement of 18-44 years 1st dose	58	29387019								
Achievement of 18-44 years 2nd dose	139	29532898								
Achievement of 44-59yrs 1st dose	12	11599514								
Achievement of 44-59yrs 2nd dose	16	11768685								
Achievement of above 60 years 1st dose	5	7320614								
Achievement of above 60 years 2nd dose	14	7446658								
Achievement of 18+ years Precaution Dose	621	5847450								
Achievement of 60+ years Precaution Dose	563	3609395								
Achievement of > 45 years 1st dose	17	18920128								
Achievement of > 45 years 2nd dose	30	19215343								
Total 1st dose administered	92	55160248								
Total 2nd dose administered	191	55328264								
Total Precaution Doses administered	1200	10590241								
Total Achievement	1483	121078753								
Severe AEFIs	0	2								
Serious AEFIs	0	23								

# **LABORATORY DATA**

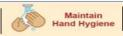
Test done details -07-01-2023								
Date	Rapid Antigen Detection Test	RT PCR & Other methods	Total Test					
Today	3664	7041	10705					
Cumulative Total (For 2023 till today)	26180	51106	77286					
Cumulative Total (For 2022)	3165442	9977684	13143126					
Cumulative Total (For year 2021)	6954678	35436679	42391357					
Cumulative Total (for year 2020)	3726803	10469262	14196065					
Cumulative Total (Tilldate)	13873103	55934731	69807834					

	Genome Sequencing COVID -19 Variants identified till date.										
SI.		March 20	21- Dec-2021	Jan-2022	2- Oct-2022	Nove & D	December -2022	Grand Total			
No.	VoC/VoI	VOC % reported contribution		VOC reported	% contributio n	VOC reported	% contribution	VOC reported	% contribution		
1	Alpha	156	3.50%	-	-	ı		156	0.80%		
2	Beta	8	0.20%	-	-	-		8	0.04%		
3	Delta & its Sublineages	4027	90.70%	599	4.20%	0	0.00%	4626	23.94%		
4	Others (ETA/kappa/ pango)	184	4.10%	683	4.80%	278	37.30%	1145	5.92%		
5	Omicron of Which	66	1.50%	12852	90.90%	467	62.60%	13385	69.28%		
5a	BA 1.1.529	62	93.90.%	1808	14.00%	1	0.21%	1871	13.97%		
5b	BA1	4	6.10%	132	1.00%	0	0.00%	136	1.00%		
5c	BA2	-		9681	75.30%	223	47.70%	9904	73.90%		
5d	BA3	-	-	19	0.14%	0	0.00%	19	0.14%		
5e	BA4	ı	-	102	0.79%	0	0.00%	102	0.76%		
5F	BA5	•	-	1110	8.60%	22	4.71%	1132	8.45%		
	(i) XBB					221	47.30%	221	1.65%		
	Total	4441		14134		745		19320			

<sup>\*</sup>Data received from SSU.









### **Programmatic Updates**

### Mental Health Counselling Data (held on 07.01.2023)

No of patients counselled	Cumulative No of patients counselled
16	2807260

1	Karnataka has operationalised State Control Room & District Control Room for real time monitoring, address COWIN portal issues, AEFI queries and media scanning.
02	"Corona Watch" Mobile AP-P- can be downloaded from <a href="https://covid19.karnataka.gov.inln">https://covid19.karnataka.gov.inln</a> this app you can see
	the spots visited by Positive Patients up to 14 days Prior to testing Positive. Also, it shows the nearest First
	Respondent Hospitals and Helpline numbers.
03	During the COVID-19 lockdown period, for assisting public on fever, cold, cough & respiratory
	Problems a unique helpline Number 14410 called "Apthamitra" has been started by Government of
	Karnataka. 210 lines have been reserved for receiving calls of COVID-19.
04	To know the Result of the Covid test using SRF ID, please followthe link-
	https://www.covidwar.karnataka.gov.in/service1

Appeal to Public: Any individual who has been in personal contact with COVID-19 infected person must remain in Home Isolation irrespective of having any symptoms or not. Also, should self-notify if symptomatic to nearest Government Hospital or free call "Aptamitra" Helpline 14410. Follow COVID appropriate behavior such as maintain personal hygiene, wear mask covering both nose and mouth, use tissue paper/handkerchief while coughing or sneezing, frequently wash hands with soap and water or use hand sanitizer, maintain social distance and avoid attending mass social gatherings etc.,

Help us to Help you ←-----Stay Home, Be Safe
Let us fight COVID-19 together

All the Guidelines and Advisories are available at State Health and Family Welfare Department Website:

https://karunadu.karnataka.gov.in/hfw/kannada/Pages/covid-19.aspx

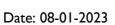
Govt. of Karnataka Official COVID-19 Information Website:

http://covid19.karnataka.gov.in

Date: 08-01-2023

### **COVID-19 Vaccination Program Information:**

_	District wise COVID-19 vaccination coverage  Cumulative till 08.01.2023, 3:30 PM (Source: District wise coverage in CoWIN Portal)																				
	District Achievement Health Care Worker Achievement Front Line Worker							Achievement of 12-14 Achievement of 15-17 Achievement of 18-44 Achievement of 45+ years						Achievement	Achievement		Total Ac	hisysment			
	District	Achievem	ent nearth C		Achievem	ent Front Li		уя	ears	ye	ars	ye	ars	Achievement	or 45+ years	of 18+ years	of 60+ years		TOTAL	hievement	
.No.	300000	1st Dose	2nd Dose	Precaution Dose	1st Dose	2nd Dose	Precaution Dose	1st Dose	2nd Dose	1st Dose	2nd Dose	1st Dose	2nd Dose	1st Dose	2nd Dose	Precaution Dose	Precaution Dose	1st Dose	2nd Dose	Precaution Dose	Total Doses Administered
1	BBMP	210409	207202	97462	382026	373518	141969	297221	254148	361105	353492	5755096	5659199	2677483	2642315	736346	395113	9683340	9489874	1370890	20544104
2	Belagavi	44526	44844	38032	69152	69207	55706	188091	177662	232778	227489	2092860	2140972	1438572	1477569	345115	287068	4065979	4137743	725921	8929643
3	Mysore	40375	40872	26551	36040	36577	21301	109409	108266	135319	134847	1388740	1406951	1035408	1055079	432569	206641	2745291	2782592	687062	6214945
4	Bellary	22180	22584	19868	21521	21518	14442	126598	119997	157166	151417	1304592	1324366	749101	770179	359646	137822	2381158	2410061	531778	5322997
5	Tumkur	22969	23062	19790	20663	21941	14402	90168	81739	100647	96683	1077243	1077150	914854	927576	160866	110136	2226544	2228151	305194	4759889
6	Kalaburgi	23724	24003	13832	25976	26071	17100	120383	105082	151082	129027	1159290	1183279	658536	685719	111422	73329	2138991	2153181	215683	4507855
7	Vijayapura	16706	16989	12439	27565	27573	23825	100525	98473	118087	106920	1036443	1015593	640312	645015	232588	122422	1939638	1910563	391274	4241475
ĸ	Dakshina Kannada	50264	48851	29910	14148	14561	12161	71764	67971	96000	95036	946216	954768	707620	712538	99053	86672	1886012	1893725	227796	4007533
9	Dharwad	22160	22249	19628	18316	18847	19950	74375	64792	84024	79555	902699	906976	567493	582441	172149	92465	1669067	1674860	304192	3648119
10	Hassan	17500	17787	14053	18294	18898	13669	51464	49004	60604	58069	734191	741309	610298	623256	216153	183699	1492351	1508323	427574	3428248
11	Mandya	15343	15590	13930	14440	15036	13517	54427	51484	60329	59906	691507	715171	633263	653012	214411	180890	1469309	1510199	422748	3402256
12	Bagalkot	18111	18316	13452	26214	26178	13561	81910	71988	93030	88406	840958	835594	538090	543629	100052	86658	1598313	1584111	213723	3396147
13	Raichur	14963	15289	13256	11493	11942	12084	86775	82066	82573	81047	873922	881179	465347	475116	180800	75312	1535073	1546639	281452	3363164
14	Bangalore Urban	35048	34239	20729	28904	30698	28775	56462	50752	62306	61299	949686	927939	388570	377249	204759	64828	1520976	1482176	319091	3322243
15	Chitradurga	13631	14280	14819	29999	29674	32934	60740	54835	75404	73263	700771	706577	541127	549356	135403	131256	1421672	1427985	314412	3164069
16	Shimoga	23171	22797	13618	18196	18047	9201	58274	49861	72257	69883	735751	729333	555585	562412	122092	73695	1463234	1452333	218606	3134173
17	Davanagere	15957	15940	11693	15942	16324	8337	54102	53396	79788	79120	697295	705275	519589	532533	191770	102183	1382673	1402588	313983	3099244
18	Bidar	13603	13863	11392	22582	22945	16745	73134	67095	87229	84570	739519	763656	487429	510203	92820	77117	1423496	1462332	198074	3083902
19	Kolar	14829	15154	13663	17450	18117	19125	55059	51969	76033	72651	721512	749671	452150	470826	186425	128655	1337033	1378388	347868	3063289
20	Haveri	9738	9896	8655	9052	9503	8378	59515	59135	76737	73309	727711	729946	460305	471124	111347	75562	1343058	1352913	203942	2899913
21	Koppal	10231	10362	11053	12268	12633	12469	67181	66478	84049	82472	626404	620403	355361	366366	197247	88248	1155494	1158714	309017	2623225
72	Uttar Kannada	15452	15546	13320	11067	11391	9312	44645	44058	57304	56262	575178	578167	472849	482315	126818	95006	1176495	1187739	244456	2608690
23	Udupi	24295	24328	18851	7315	7576	6851	35901	35876	49361	48957	510599	506820	463458	463225	132160	144380	1090929	1086782	302242	2479953
24	Chikkaballapur	9716	9917	8899	10768	11064	8795	44788	43144	59063	58221	546707	546238	417614	425193	175897	92091	1088656	1093777	285682	2468115
25	Yadgir	6254	6430	6406	17768	17807	12717	63198	52338	63322	58141	529596	547732	290149	306055	177828	59190	970287	988503	256141	2214931
26	Ramanagara	9262	9591	9084	12907	13415	13424	34080	31281	40080	38621	450358	462583	357857	365588	127417	119481	904544	921079	269406	2095029
27	Bangalore Rural	11353	11615	9587	17598	18578	15757	39917	37789	41382	40032	512817	552036	297294	297666	133081	50482	920361	957716	208907	2086984
28	Chikamagalur	10132	10313	8324	7874	8245	4874	33889	33572	42414	42150	423032	435028	379071	383932	121050	74674	896412	913240	208922	2018574
29	Gadag	10367	10521	9150	8980	9231	7015	41930	38755	59184	57720	487381	480139	313443	317528	79634	61582	921285	913894	157381	1992560
30	Chamarajanagar	7991	8109	7047	7016	7221	6387	30428	28833	32326	31756	427937	419777	351587	357627	108709	91899	857285	853323	214042	1924650
31	Kodagu	6341	6354	5757	4802	4893	4363	18509	18332	24319	23409	221008	229071	180313	182701	61823	40839	455292	464760	112782	1032834
"					200.000.00		100000	-0.00230	5000000			184.600.0	N. S.		27/02/23/06	2000	10000000	(2000)	de traceren	Constant	10,000,000
	Total	766601	766893	534250	946336	949229	599146	2324862	2150171	2815302	2713730	29387019	29532898	18920128	19215343	5847450	3609395	55160248	55328264	10590241	121078753











	Districtwise Abstract of COVID-19									
SI. No	District Name	Today's Positives	<u> </u>		Total Active Cases		Today's Reported Covid Deaths	Total Covid Deaths	Death due to Non- Covid reasons#	
1	Bagalakote	2	41209	0	40838	2	0	369	0	
2	Ballari	0	117394	0	115604	1	0	1787	2	
3	Belagavi	0	101825	0	100815	2	0	1006	2	
4	Bengaluru Rural	1	80375	0	79460	3	0	912	0	
5	Bengaluru urban	29	1876983	45	1859816	176	0	16990	1	
6	Bidar	0	30055	0	29631	0	0	420	4	
7	Chamarajanagara	0	44379	0	43838	2	0	528	11	
8	Chikkaballapura	1	56173	0	55709	1	0	462	1	
9	Chikkamagaluru	0	58083	0	57676	0	0	407	0	
10	Chitradurga	1	46600	1	46352	6	0	242	0	
11	Dakshina Kannada	0	137193	1	135331 0		0	1852	10	
12	Davanagere	0	58175	0	57547	0	0	628	0	
13	Dharwada	0	86392	0	84975	1	0	1409	7	
14	Gadag	0	30696	0	30357	0	0	339	0	
15	Hassana	0	145828	0	144514	3	0	1309	2	
16	Haveri	0	27226	0	26552	0	0	674	0	
17	Kalaburagi	0	77653	0	76762	0	0	891	0	
18	Kodagu	0	50861	0	50504	2	0	354	1	
19	Kolara	2	64204	3	63531	6	0	667	0	
20	Koppala	0	41586	1	41042	0	0	544	0	
21	Mandya	1	102449	0	101735	2	0	712	0	
22	Mysuru	1	233988	0	231411	4	0	2573	0	
23	Raichuru	0	46324	0	45954	1	0	369	0	
24	Ramanagara	0	31323	0	30974	0	0	349	0	
25	Shivamogga	1	84658	0	83505	7	0	1145	1	
26	Tumakuru	0	160876	0	159653	0	0	1223	0	
27	Udupi	0	96455	0	95902	3	0	550	0	
28	Uttara Kannada	1	72042	1	71222	1	0	819	0	
29	Vijayapura	0	41232	0	40710	0	0	522	0	
30	Yadagiri	0	30025	0	29814	0	0	211	0	
31	Others*	0	36	0	33	0	0	3	0	
	Total	40	4072298	52	4031767	223	0	40266	42	

 $<sup>{\</sup>it ^{\rm A}Others include \ Cases of other \ States \ and \ International \ Quarantined \ Passengers.}$  #Cumulative total of Non COVID deaths reported till today.}









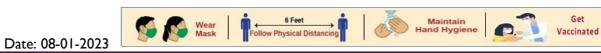
# **Annexure – I**

			Today's Discharges
Sl.No	District Name	Total	Patient Number*
1	Bagalakote	0	0
2	Ballari	0	0
3	Belagavi	0	0
4	Bengaluru Rural	0	0
5	Bengaluru Urban	45	4128275 4128335 4128368 4128374 4128385 4128400 4128406 4128410 4128416 4128417 4128418 4128419 4128421 4128425 4128447 4128448 4128454 4128441 4128443 4128445 4128455 4128460 4128465 4128468 4128469 4128472 4128474 4128477 4128484 4128488 4128492 4128493 4128496 4128526 4128530 4128531 4128520 4128524 4128532 4128534 4128536 4128538 4128513 4127782 4127836
6	Bidar	0	0
7	Chamarajanagara	0	0
8	Chikkaballapura	0	0
9	Chikkamagaluru	0	0
10	Chitradurga	1	4128544
11	DakshinaKannada	1	4128514
12	Davanagere	0	0
13	Dharwada	0	0
14	Gadag	0	0
15	Hassana	0	0
16	Haveri	0	0
17	Kalaburagi	0	0
18	Kodagu	0	0
19	Kolara	3	4128574 4128575 4128577
20	Koppala	1	4128548
21	Mandya	0	0
22	Mysuru	0	0
23	Raichuru	0	0
24	Ramanagara	0	0
25	Shivamogga	0	0
26	Tumakuru	0	0
27	Udupi	0	0
28	Uttara Kannada	1	4128583
29	Vijayapura	0	0
30	Yadagiri	0	0
	Total	52	

<sup>\*</sup> Patient numbers are State P Code

## Annexure – 2

No COVID-19 Death reported today.



Page **6** of **6** 

Get